OWP-SL-101-LED-ML-CCT

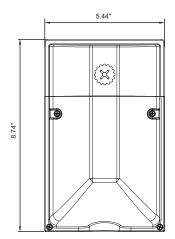
LED Die-Cast Slimline Multi Lumen/CCT Wall Pack Series

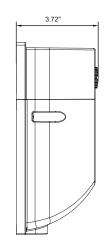
Catalog Number:	
Project Name:	
Note:	Туре:











В	U	G
	_	
1	2	









* For list of qualified DLC fixture, please consult factory

APPLICATIONS:

The Slimline Wall Pack maintains a traditional appearance while reducing energy consumption by over 75%. Dusk to dawn technology ensures that the fixture will automatically turn on when light is needed. Easily access field-adjustable 3-Color SeleCCT from 3000K/4000K/5000K and 3 lumen 2000L/2500L/3000L. An ideal solution for multi-family, residential, apartments, mobile home parks, and university housing.

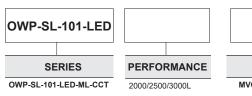
FEATURES:


- Sealed die-casting profile for outdoor applications
- Consumes 30W to replace 75W HID
- •MVOLT (120-277V)
- •Lumen output of 3000 lumens
- •Long lasting with lifespan 50,000 hrs
- •Built-in UL Class 2LED driver, 120-277V photocell included
- •UL Wet location listed
- •Lumen output from 2000-3000Lm with efficacy up to 110lm/W
- •Operating temperature is -40°F to 104°F
- •UL/cUL wet location
- CCT Option Easily access field-adjustable 3-Color SeleCCT from 3000K/4000K/5000K or switch without lowering the luminaire from the ceiling.
- •Surface mount with J-BOX; Pendent installation with 3/4 inch conduit

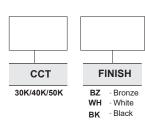
SPECIFICATIONS:

LUMENS	2000/2500/3000L lumens
WATTAGE	18W/24W/30W
CCT	30K/40K/50K
CRI	80
VOLTAGE	120-277 V
POWER FREQUENCY	50/60 Hz
FINISH	Bronze, White, Black
APPLICABLE ENVIRONMENT	Dry/Damp/Wet location

Ordering Guide > Example: OWP-SL-101-LED-2000L/2500/3000L-MVOLT-30K/40K/50K-BK







INSTALLATION:

Convenient cast-in template for easy mounting over a standard 4" outlet box. Bottom and back 1/2" threaded hubs available for conduit entry.

^{**} DesignLights Consortium@ (DLC) qualified product. Not all versions of this product may be DLC qualified. Please check the DLC Qualified Products List at www.designlights.org to confirm which versions are qualified

