# OWP-FC-311-LED

LED Large Full Cut-Off Wall Pack Series

## up to 135 Wattage / up to 18000 Lumens

Catalog Number:	
Project Name:	
Note:	Туре:







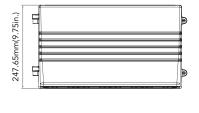
## **APPLICATIONS:**

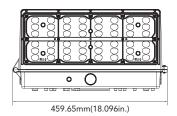
This rugged large size full cut-off LED wall pack provides long lasting, energy efficient lighting with a variety of options to customize fixture performance to the required task. Easily mounts to building and is ideal for industrial, educational, multi-family, institutional, and government applications.

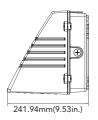
#### **FEATURES:**

- Full cut-off and compliance to Dark Sky requirement
- Lumen output from 9000 18000lm with efficacy up to 160lm/W
- 77W-135W power consumption, to replace 250W MH and 400W MH
- Motion sensor and Photocell
- · Optional battery back-up option for emergency egress lighting
- Type III polycarbonate optical lens with integrated lens
- Operating temperature is -40°C to 50°C (-40°F to 122°F)
- Dimmable
- UL/cUL wet location

## **DIMENSION:**







## SPECIFICATIONS:

LUMENS	9000/ 12000 / 15000 / 18000 lumens
WATTAGE	54W / 81W / 108W / 135W
ССТ	30K/40K/50K
CRI	80
LIGHT EFFICIENCY	up to 160 lumens/watt
VOLTAGE	120-277 VAC
POWER FREQUENCY	50/60 Hz
FINISH	Bronze
APPLICABLE ENVIRONMENT	Dry/Damp/Wet location
WORKING TEMPERATURE	-40°C to 50°C



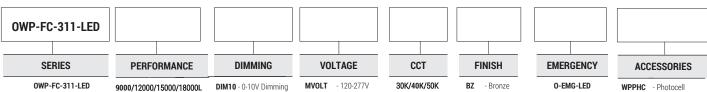








## Ordering Guide > Example: OWP-FC-311-LED-9000/12000/15000/18000L-DIM10-MVOLT-30K/40K/50K-BZ



WPMS - Photocell
WPMS - Motion Sensor

FSP311-B - 0-10V continuous dimming PIR photo/motion sensor with

bluetooth control option.

FSP211 - High/Low PIR Fixture Mount Sensor Line Voltage

LDUZ-IOW - IP66 PIR Integrated Sensors with Bluetooth Connectivity and UV Stable Plastic

\* For more options, consult factory

