IN-GROUND DRIVE-OVER WELL LIGHT





SUGGESTED USE

For areas where smooth and wide light distribution is needed. Ideal for building facades, security, recreation facilities, parking lots, signs, and displays.

CONSTRUCTION

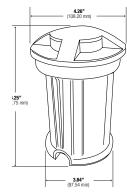
Stainless steel corrosion-proof housing with PVC sleeve. The one-piece silicone gasket effectively limits outside contaminants by sealing off the optical chamber.

LENS - Clear, heat- and impact-resistant tempered glass lens.

LAMP/WATTAGE - 50W incandescent or 10W LED.

All specifications are subject to change without notice

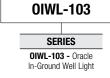
Dimensions:

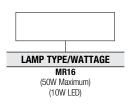




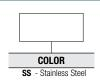


Ordering Guide > Example: OIWL-103-MR16-10W-LED-12-CL









OIWL