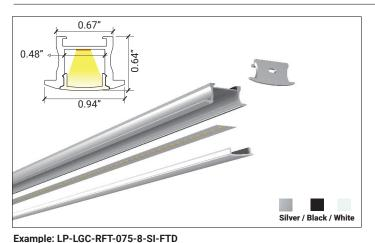




LP-LGC-RFT-075

Lumi-PRO Extrusion/RECESSED

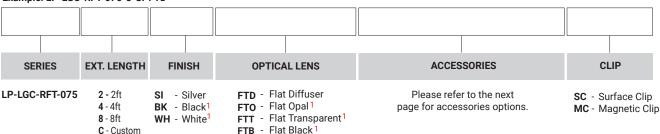


Lumi-PRO Extrusion RECESSED

Lumi-Pro Extrusion Recessed LED profiles are widely embraced in interior design applications, offering a practical and visually appealing lighting solution specifically designed for recessed installations. Perfect for **creating a seamless and sophisticated lighting** effect within **walls, ceilings, or furniture**, these extrusions bring a touch of elegance to any space.

The installation of **Lumi-Pro recessed LED profiles** is a straightforward process that demands minimal effort. Easily integrated into the desired recessed area using **screws or clips**, these extrusions eliminate the need for complex installation procedures.

Tailored specifically for use with our **LB series LED Light Strips**, these extrusions provide a versatile and customizable lighting solution for distinct recessed spaces within **residential**, **commercial**, or **hospitality settings**.



1.MOQ (minimum order quantity)required for these options, please consult factory.



LB Series 24V LED Strip Light

COMPATIBLE STRIP LIGHT









LP-LGC-RFT-075

Lumi-PRO Extrusion/RECESSED

DIMENSIONS



MOUNTING



Mounting the profile directly using screws without the need for clips



Profile with surface mounting clip



Surface Clip/INCLUDED



Profile with magnetic mounting clip



Magnetic Clip/INCLUDED

Only ONE option will be delivered, please refer to the ordering table.

ACCESSORIES



LP-LGC-F-ACC-90VC 90° Vertical Connector



LP-LGC-F-ACC-90C 90° Connector



LP-LGC-F-ACC-45VC 45° Vertical Connector



LP-LGC-F-ACC-45C 45° Connector



LP-LGC-F-ACC-SC Straight Connector

END CAPS/INCLUDED



WH/With Hole



WTH/Without Hole

Magnetic or Surface clip, and end caps included.

It Can be ordered in 3 different ways.

1. Everything will be shipped separately

 Channel, cover, accessories and tape light will be cut and shipped to your desired length.





Accessories if ordered.



2. Pre-assembled and shipped separately as two units

- Channel, cover, accessories and tape light will be cut and shipped to your desired length.
- Cover, end caps and clips will be assembled to the channel.
- Wiring accessories will be attached to the tape light.





Wiring accessories attached to the tape light.

3. Fully assembled and shipped as a single unit

- Channel, cover, accessories and tape light will be cut and shipped to your desired length.
- Wiring accessories will be attached to the tape light.
- Tape light will be installed into the channel and ready to use












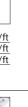
LP-LGC-RFT-075





Indoor Strip Light Width / 0.39"/10mm 875lm/ft - 7.2W/ft 72 LEDs/FT


565lm/ft - 4.6W/ft



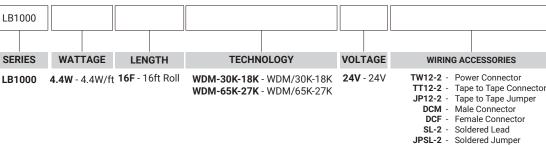


Warm Dim LED Strip Light

Series-LB1000-WDM | 515lm/ft - 4.4W/ft Indoor Tape Light Width / 0.47"/12mm 51 LEDs/FT



SEP - Separated SEP - Separated



CHANNEL TAPE LIGHT WIRING ACCESSORIES ASB - Assembled INS - Installed INS - Installed SEP - Separated SEP - Separated SEP - Separated

SEP - Separated

Tape to Tape Jumper









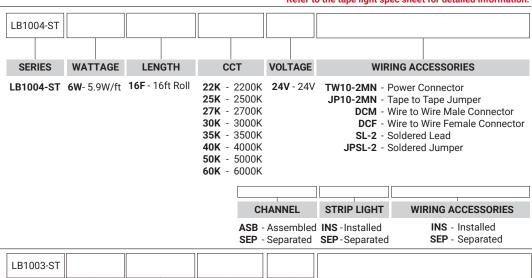
COMPATIBLE TAPE LIGHT


LP-LGC-RFT-075

Lumi-PRO Extrusion/RECESSED Refer to the tape light spec sheet for



Series-LB1004-ST Indoor Strip Light Width / 0.39"/ 10mm 128 LEDs/FT





Series-LB1003-ST |500lm/ft - 2.9W/ft Indoor Strip Light Width / 0.31"/8mm 55 LEDs/FT

WIRING ACCESSORIES **SERIES** WATTAGE LENGTH CCT **VOLTAGE LB1003-ST 3W** - 2.9W/ft **16F** - 16ft Roll TW8-2 - Power Connector **27K** - 2700K 24V - 24V **30K** - 3000K JP8-2 - Tape to Tape Jumper 35K - 3500K DCM - Wire to Wire Male Connector 40K - 4000K DCF - Wire to Wire Female Connector **50K** - 5000K SL-2 - Soldered Lead JPSL-2 - Soldered Jumper 65K - 6500K

CHANNEL

ASB - Assembled INS - Installed

SEP - Separated SEP - Separated

TAPE LIGHT

WIRING ACCESSORIES

INS - Installed

SEP - Separated




Series-LB3000-ST 325lm/ft - 3W/ft Indoor Strip Light Width / 0.3"/7.5mm 146 LEDs/FT

LB3000-ST **SERIES** WATTAGE LENGTH CCT **VOLTAGE** WIRING ACCESSORIES **LB3000-ST 3W** - 3W/ft **16F** - 16ft Roll 27K - 2700K 24V - 24V TW8-2C - Power Connector 30K - 3000K TT8-2C - Tape to Tape Connector 35K _ 3500K JP8-2C - Tape to Tape Jumper 40K - 4000K DCM - Wire to Wire Male Connector 50K - 5000K DCF - Wire to Wire Female Connector 60K - 6000K SL-2 - Soldered Lead JPSL-2 - Soldered Jumper **CHANNEL STRIP LIGHT** WIRING ACCESSORIES ASB - Assembled INS - Installed INS - Installed SEP - Separated SEP - Separated SEP - Separated



Series-LB3000-TWH 520lm/ft - 6.1W/ft Indoor Strip Light Width / 0.39"/10mm 195 LEDs/FT



CHANNEL STRIP LIGHT WIRING ACCESSORIES ASB - Assembled INS - Installed INS - Installed SEP - Separated SEP - Separated SEP - Separated



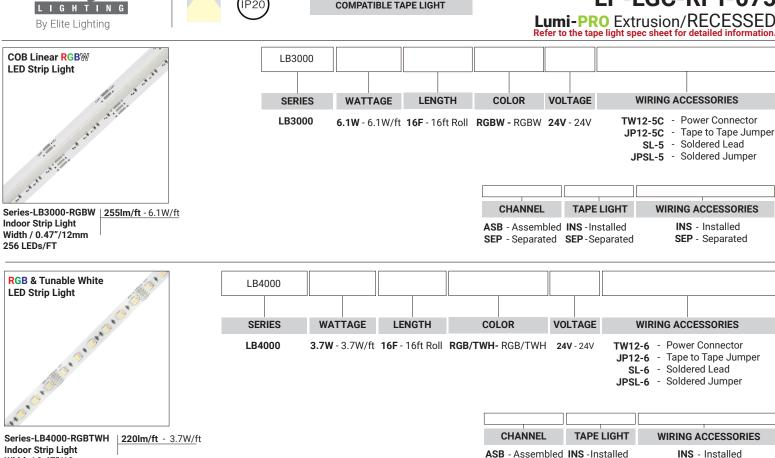






COMPATIBLE TAPE LIGHT

LP-LGC-RFT-075

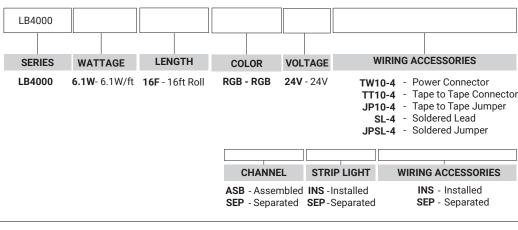




Width / 0.47"/12mm

18 LEDs/FT

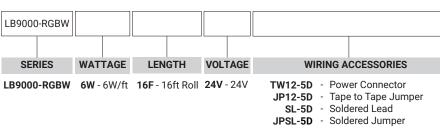
Series-LB4000-RGB | 250lm/ft - 6.1W/ft Indoor Strip Light Width / 0.39" / 10mm 51 LEDs/FT



SEP - Separated SEP - Separated



Series-LB9000-RGBW | 270lm/ft - 6W/ft **Indoor Strip Light** Width / 0.47" / 12mm 18 LEDs/FT



CHANNEL STRIP LIGHT WIRING ACCESSORIES ASB - Assembled INS - Installed INS - Installed

SEP - Separated SEP - Separated

SEP - Separated

SEP - Separated

