

FEATURES

The LB4000-RGBTWH, RGB & tunable white Lumi-PRO Strip light offers a versatile lighting solution for indoor applications. By integrating Elite Lighting's decoders and controllers, users can control and customize the lighting experience to suit their preferences.

Additionally, the ELDO led Linear drive option further enhances the performance of the strip light. With a white tunable range spanning from 6500K to 2700K, this product provides the flexibility to create dynamic lighting scenes tailored to different environments and moods. Whether for residential, commercial, or industrial use, the LB4000-RGBTWH strip light delivers both functionality and versatility.

Max run up to 11.5ft		
Indoor Location (IP22 Field cuttable every 3.		
Warranty: 3 years limit	ted warranty	
Color	3.7 W/ft.	
Red	25 lm/ft	
Green	55 lm/ft	
Blue	15 lm/ft	
6500K/2700K	130 lm/ft	
▼ □□ RGBTWH	220lm/ft	

WIRING ACCESSORIES (Tape light comes with 4ft standard length soldered lead attached on one side)





Power Connector 6" Length

JP12-6 (1 Piece Included)



Tape-toTape Jumper 6" Length

SL-6 (Standard SL Attached)



Soldered Lead 4ft standard length (custom length sizes available)

JPSL-6 (Optional)



Soldered Jumper 6" L jumper (custom length sizes available)

TECHNICALS DETAILS

Power	3.7W/ft
Voltage	24V
-	211
CRI	80+
Technology	RGBTWH
LED Qty	18/ft
Max Run(ft)	11.5ft
` ,	
Cutting Length	Every 3.94"
Dimensions	W0.47" X H0.1"
Difficilisions	***** X110.1
Working Temp.	-4F / +122F

Experience unparalleled performance with our precision-engineered, high-quality Lumi-PRO LB4000-RGBTWH LED Strip Light, meticulously designed to meet the demands of the most challenging applications.








It Can be ordered in 3 different ways.

1. Everything will be shipped separately

 Tape light, cover, extrusion and accessories will be cut and shipped to your desired length.



Accessories if ordered.



2. Pre-assembled and shipped separately as two units

- Tape light, cover, extrusion and accessories will be cut and shipped to your desired length.
- Wiring accessories will be attached to the tape light.
- Cover, end caps and clips will be assembled to the channel.



Wiring accessories attached to the tape light.



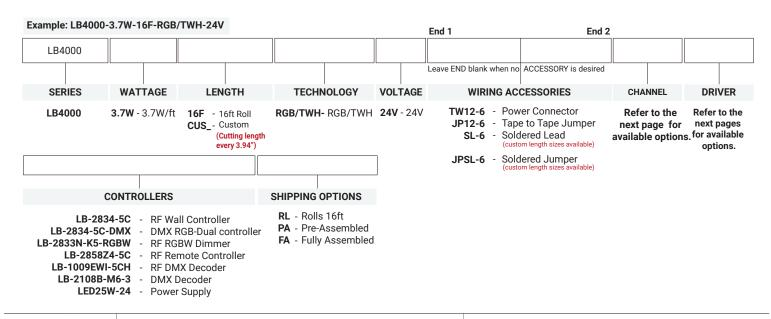
3. Fully assembled and shipped as a single unit

- Tape light, cover, extrusion and accessories will be cut and shipped to your desired length.
- Wiring accessories will be attached to the tape light.
- Tape light will be installed into the channel and ready to use.



Refer to the next page for **COMPATIBLE** channels.

ORDERING SELECTION





COMPATIBLE CHANNELS

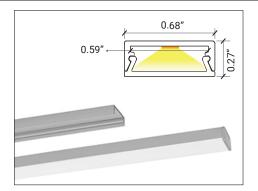




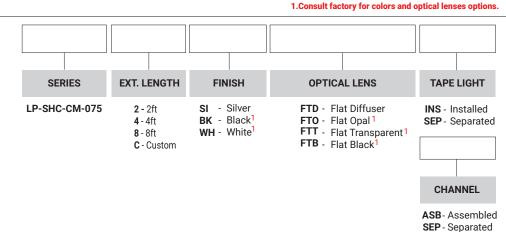




ASB- Assembled

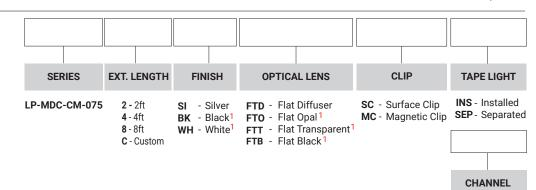


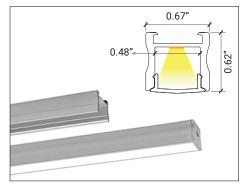
LP-SHC-CM-075/ Surface



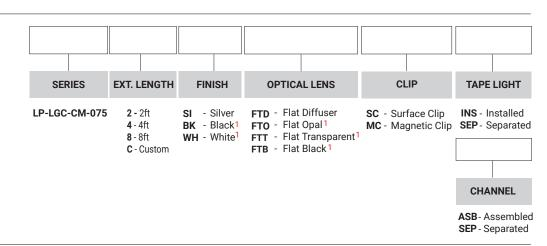
0.68"

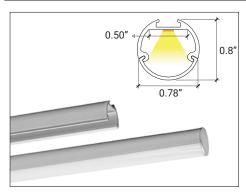
LP-MDC-CM-075/ Surface
Accessories Available, please refer to the channel spec sheet.





LP-LGC-CM-075/ Surface Accessories Available, please refer to the channel spec sheet.





LP-SHC-SC-MG-075/ Surface





COMPATIBLE CHANNELS

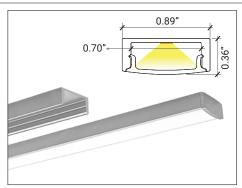




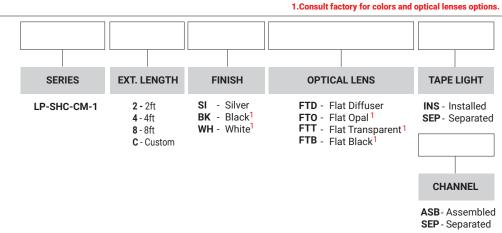


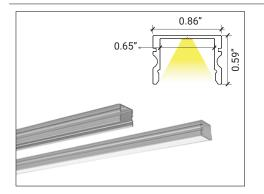


ASB- Assembled

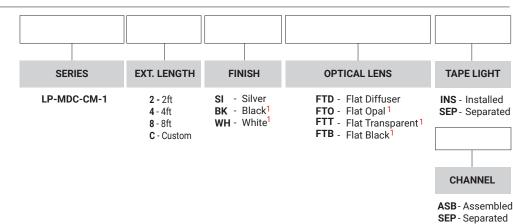


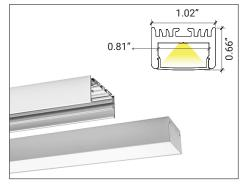
LP-SHC-CM-1/ Surface



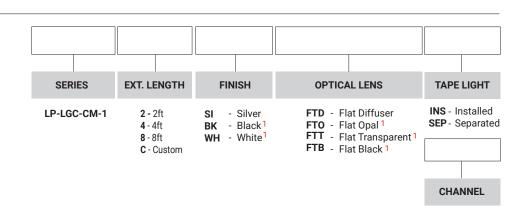


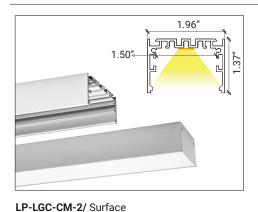
LP-MDC-CM-1/ Surface





LP-LGC-CM-1/ Surface





SEP - Separated **SERIES EXT. LENGTH FINISH OPTICAL LENS TAPE LIGHT** INS - Installed 2 - 2ft FTD - Flat Diffuser LP-LGC-CM-2 - Silver SEP - Separated FTO - Flat Opal 1 4 - 4ft BK - Black1 8 - 8ft FTT - Flat Transparent 1 WH - White FTB - Flat Black 1 C - Custom **CHANNEL** ASB-Assembled



COMPATIBLE CHANNELS

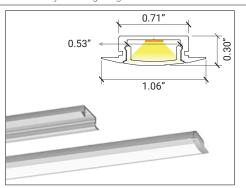










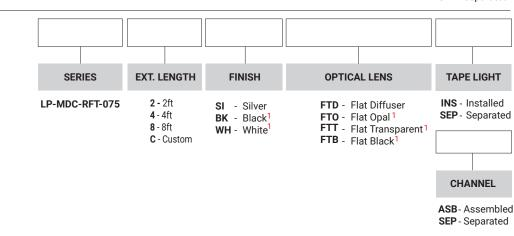


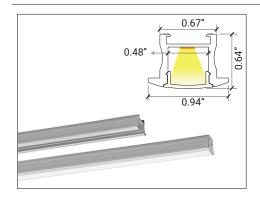
LP-SHC-RFT-075/ Recessed



0.70"

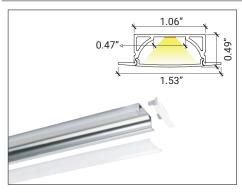
LP-MDC-RFT-075/ Recessed



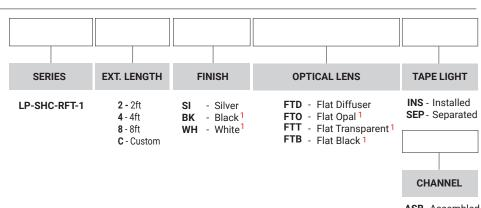


LP-LGC-RFT-075/ Recessed
Accessories Available, please refer to the channel spec sheet.





LP-SHC-RFT-1/ Recessed



ASB - Assembled SEP - Separated



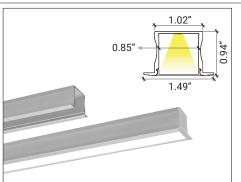




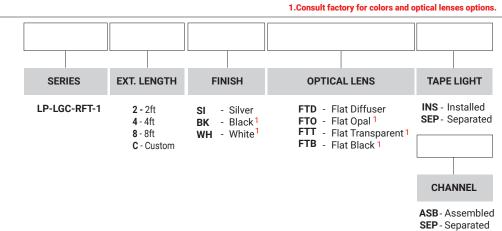


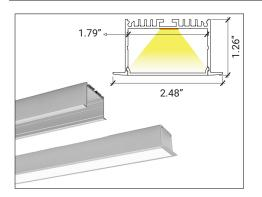




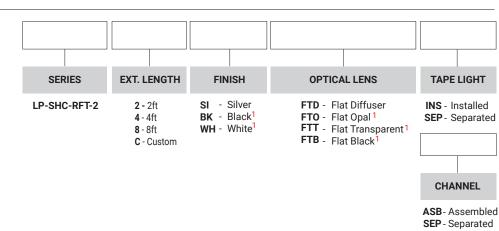


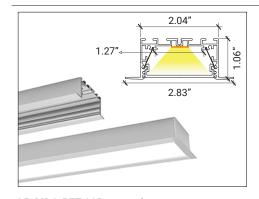
LP-LGC-RFT-1/ Recessed



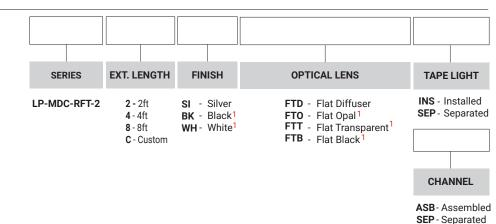


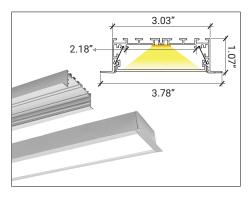
LP-SHC-RFT-2/ Recessed



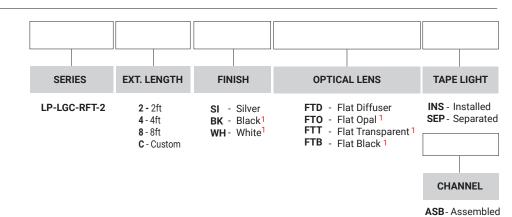


LP-MDC-RFT-2/ Recessed
Accessories Available, please refer to the channel spec sheet.





LP-LGC-RFT-2/ Recessed
Accessories Available, please refer to the channel spec sheet.





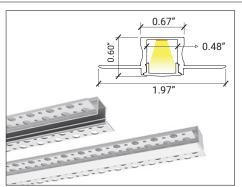
COMPATIBLE CHANNELS



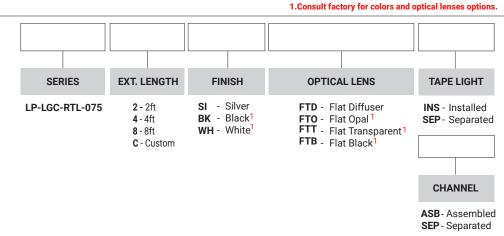






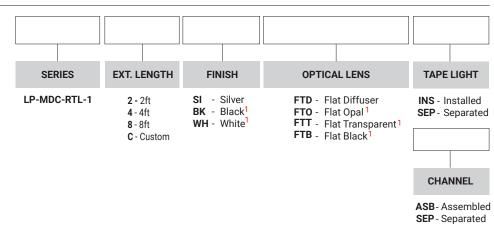


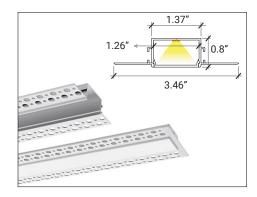
LP-LGC-RTL-075/ Trimless



2.42"

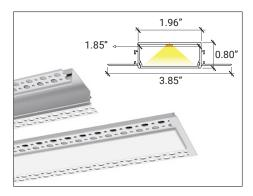
LP-MDC-RTL-1/ Trimless



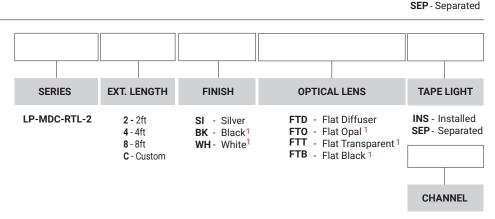


LP-SHC-RTL-2/ Trimless Accessories Available, please refer to the channel spec sheet.

EXT. LENGTH FINISH OPTICAL LENS SERIES TAPE LIGHT INS - Installed LP-SHC-RTL-2 2 - 2ft SI - Silver FTD - Flat Diffuser 4 - 4ft FTO - Flat Opal 1 SEP - Separated BK - Black1 FTT - Flat Transparent¹ 8 - 8ft WH - White C - Custom FTB - Flat Black 1 **CHANNEL** ASB - Assembled



LP-MDC-RTL-2/ Trimless
Accessories Available, please refer to the channel spec sheet.



ASB- Assembled **SEP** - Separated





COMPATIBLE CHANNELS

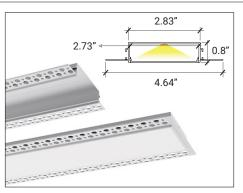








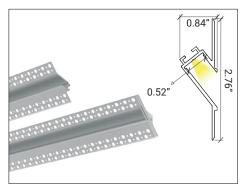




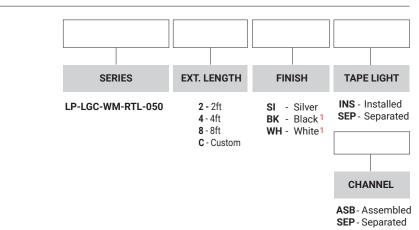
LP-LGC-RTL-2/ Trimless

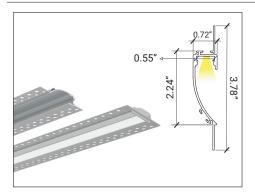
Accessories Available, please refer to the channel spec sheet.



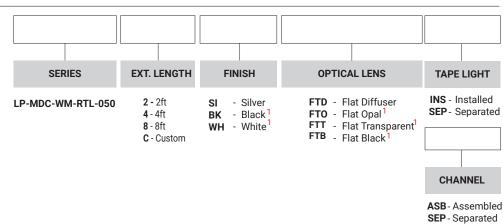


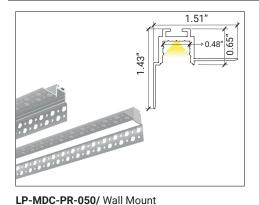
LP-LGC-WM-RTL-050/Wall Mount/Trimless

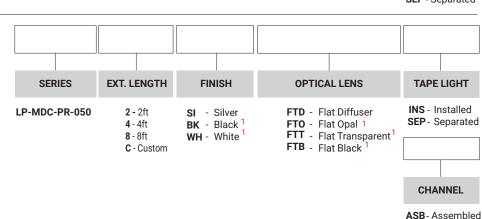




LP-MDC-WM-RTL-050/Wall Mount/Trimless









COMPATIBLE CHANNELS

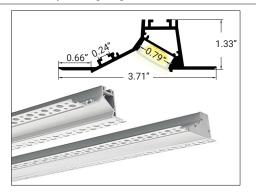




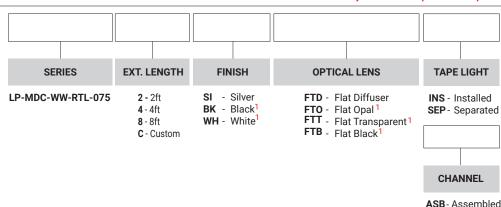




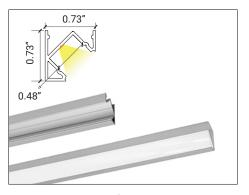




LP-MDC-WW-RTL-075/ Wall Washer

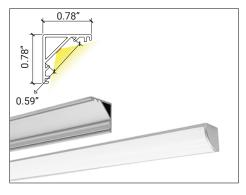


ASB- Assembled SEP - Separated

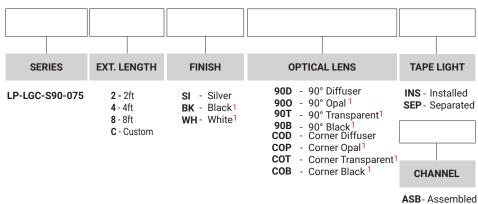


LP-MDC-S90-075/ Surface Corner

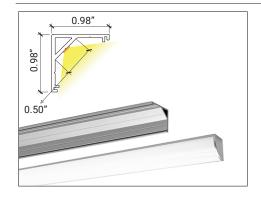
				OZI Ocparated
SERIES	EXT. LENGTH	FINISH	OPTICAL LENS	TAPE LIGHT
LP-MDC-S90-075	2 - 2ft 4 - 4ft 8 - 8ft C - Custom	SI - Silver BK - Black ¹ WH - White ¹	FTD - Flat Diffuser FTO - Flat Opal ¹ FTT - Flat Transparent ¹ FTB - Flat Black ¹	INS - Installed SEP - Separated
				ASB - Assembled SEP - Separated



LP-LGC-S90-075/ Surface Corner



SEP - Separated



LP-LGC-S90-1/ Surface Corner



ASB - Assembled SEP - Separated





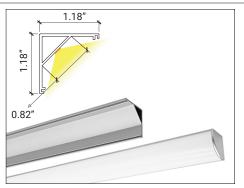
COMPATIBLE CHANNELS





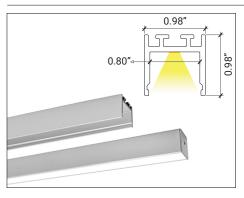






LP-LGC-S90-2/ Surface Corner





LP-MDC-SPD-1/ Suspended

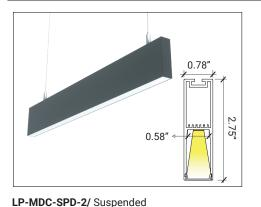
SERIES	EXT. LENGTH	FINISH	OPTICAL LENS	CLIP	TAPE LIGHT
LP-MDC-SPD-1	2 - 2ft 4 - 4ft 8 - 8ft C - Custom	SI - Silver BK - Black ¹ WH - White ¹	FTD - Flat Diffuser FTO - Flat Opal ¹ FTT - Flat Transparent ¹ FTB - Flat Black ¹	PC - Pendant Cable SC - Surface Clip	INS - Installed SEP - Separated

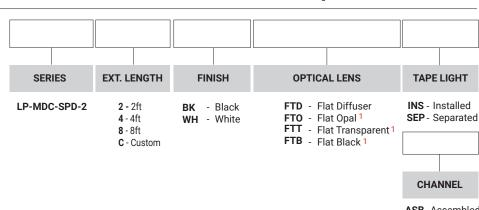
SERIES EXT. LENGTH FINISH LP-SHC-SPD-2 SI - Silver BK - Black 2 - 2ft 4 - 4ft WH - White **8** - 8ft C - Custom

1.77" 1.57

LP-SHC-SPD-2/ Suspended

OPTICAL LENS TAPE LIGHT INS - Installed FTD - Flat Diffuser FTO - Flat Opal 1 SEP - Separated FTT - Flat Transparent¹ FTB - Flat Black1 90D - 90° Diffuser 900 - 90° Opal1 90T 90° Transparent 1 90B - 90° Black1 **CHANNEL** TRD - Triangular Diffuser TRO - Triangular Opal 1 ASB- Assembled TRT - Triangular Transparent¹ SEP - Separated TRB - Triangular Black1





ASB - Assembled SEP - Separated

CHANNEL ASB- Assembled



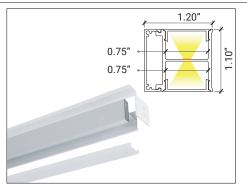






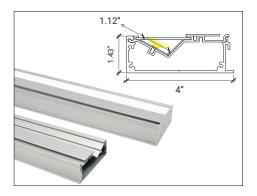




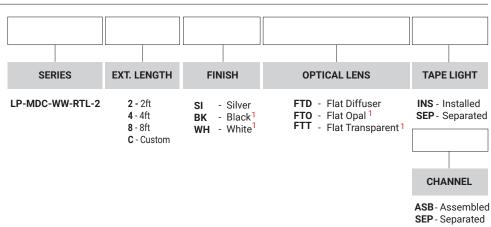


LP-MDC-WM-DI-1/ Surface / Up & Down Light





LP-MDC-WW-RTL-2/ Cove

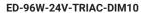




RGB-Tunable White / Wall Controller RF









ED-192W-24V-TRIAC-DIM10



ED-288W-24V-TRIAC-DIM10

LB-1009EWi-5CH

LED Receiver

Wall Control

Input Voltage	12-36 VDC
Output Current	5x5A
Output Power	5x(60-180)W
Dimensions	6.6"X2.3"X1.1"



LB-1009EWi-5CH

WALL CONTROLLER

LB-2834-5C

Output Signal RF Signal Power Supply 12-24VDC



LED25W-24 (Power Supply) (Optional for wall controller)

</l></l>************</l

Control 1 zone.

LED Tape Light



LB4000-RGBTWH



RGB-Tunable White / Remote Controller RF





ED-96W-24V-TRIAC-DIM10



ED-192W-24V-TRIAC-DIM10



ED-288W-24V-TRIAC-DIM10

LB-1009EWi-5CH

LED Receiver

Input Voltage	12-36 VDC
Output Current	5x5A
Output Power	5x(60-180)W
Dimensions	6.6"X2.3"X1.1"



LB-1009EWi-5CH

Remote Control

Remote CONTROLLER

LB-2858Z4-5C

Output Signal RF Signal **Power Supply** 3XAAA battery







Control 4 zones.

LB4000-RGBTWH

RGB Tunable White LED Strip Light



RGB-Tunable White / Wall Dimmer Controller RF









ED-192W-24V-TRIAC-DIM10



ED-288W-24V-TRIAC-DIM10

LB-1009EWi-5CH

LED Receiver

Input Voltage	12-36 VDC
Output Current	5x5A
Output Power	5x(60-180)W
Dimensions	6.6"X2.3"X1.1"



LB-1009EWi-5CH

WALL DIMMER CONTROLLER

LB-2833N-K5-RGBW

Output Signal RF Signal

Power Supply 3V (CR2032 battery)



Control 1 zone.



Wall Control



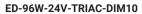
LB4000-RGBTWH



RGB-Tunable White / DMX Wired









ED-192W-24V-TRIAC-DIM10



ED-288W-24V-TRIAC-DIM10

LB-2108B-M6-3





LB-2108B-M6-3

WALL CONTROLLER

LB-2834-5C-DMX

Output Signal DMX Signal **Power Supply** 12-24VDC



LED25W-24 (Power Supply) (Optional for wall controller)

Control 1 zone.





Wall Control



LB4000-RGBTWH





LB-2834-5C RGB+CCT Color Wall Panel Controller

- Double touch sliders, one for RGB and the other one for CCT adjustment.
- Control 1 zone with endless receivers in each zone.
- Save up to 3 colors/scenes for each zone.
- 10 built-in color changing effects are available with pause function.
- Remote control over 20 meters.
- Receivers can work with the WiFi-RF converter using the "Easylighting" or "Easyhome" app on IOS and Android systems.

Compatible with: LB2817-DMX - LB2108B-M6-3 - LB-1009EWI-5CH - LED25W-24

TECHNICAL DETAILS

Output Signal	RF Signal
Power Supply	12-24 VDC
Power Consumption	< 20 mA
Operating Temperature	0-40°C / 32°F-104°F
Dimensions	4.7"X2.9"X1"
Color	White

Certifications	FCC / RoHS
Zones	Control 1 zone of RF receiver
Frequency	916.5MHz
Surface	Glass
Control	RGB/CCT controller
Warranty	5-years limited warranty



LB-2834-5C-DMX RGB+Dual Color DMX Wall Panel Controller

- Double touch sliders, one for RGB and the other one for CCT adjustment.
- 5 channel full touch LED controller for RGB+CCT, standard DMX
- Save up to 3 colors/scenes for each zone.
- 10 built-in color changing effects are available with pause function.
- Control RGB color and CCT respectively without having to switch.
- Compatible with universal DMX decoders.

TECHNICAL DETAILS

Output Signal	DMX512 Signal
Power Supply	1224 VDC
Consumption Power	< 20 mA
Operating Temperature	0-40°C / 32°F-104°F
Dimensions	4.7"X2.9"X1"
Mounting	Wall Mount

Color	White
Certifications	FCC / RoHS
Zones	1 zone
Surface	Glass
Control	RGB+CCT controller
Warranty	5 Years limited warranty







LB-2858Z4-5C RGB + CCT Remote Controller

- Enable 5 channel control of RGB and dual color (warm white and cold white).
- Ultra-sensitive tempered glass touch color wheel.
- RGB and CCT channels can be controlled separately.
- Programmable function by choosing colors(max 5 colors) and touch the "P" key.
- Four running modes, including jump, flash, fade, and strobe, are available for the programmed colors.
- Set 4 scenes.
- Enable dimming of the brightness for each R, G, B, W channel, allowing the mixing of millions of colors.
- One receiver can be paired with a maximum of 8 different remote controls.
- Receivers can work with the WiFi-RF converter using the "Easylighting" or "Easyhome" app on IOS and Android systems.

Compatible with: LB2817-DMX - LB2108B-M6-3 - LB-1009EWI-5CH

TECHNICAL DETAILS

Output Signal	RF Signal
Power Supply	4.5V (3xAAA battery)
Operating Temperature	0-40°C / 32°F-104°F
Dimensions	6"X2"X0.7"
Color	Black

Certifications	FCC / RoHS
Zones	Control 4 Zones of RF receivers
Frequency	869.5/916.5/434MHz
Warranty	5-years limited warranty



LB-2833N-K5-RGBW

RF wireless RGBW Remote can control 1 zone of receiver. This RGBW color controller is compatible with all universal series RF receivers. One receiver can be paired with a maximum of 8 remote controllers. This device contains a button lithium battery that should be stored and disposed of properly. DO NOT expose the device to moisture.

RF RGBW Dimmer

Output Signal	RF Signal
Power Supply	3V (CR2032 battery)
Operating Temperature	0-40°C / 32°F-104°F
Dimensions	2.5"X1.2"X0.35"
Zones	Control 1 Zone of receiver
Frequency	916.5MHz
Rated	IP20
Warranty	5-Years limited warranty

Compatible with: LB-2817DMX - LB1009EAWI - LB2108B-M6-3.



LED25W-24 (Power Supply) Optional for Wall Controller

Total Power: 25 Watts Input Voltage: 100-277 VAC UL Dry & Damp Location Rated

IP66

High Efficiency
High Power Factor
Analog Dimming (0-10V)

Black Magic Thermal Advantage, Plastic Housing







LB-2108B-M6-3 DMX512 & RDM Decoder

The LB-2108B-M6-3 is an Ultra-Pro 6CH RDM DMX512 decoder equipped with master and decoder modes and RDM functionality. Encased in a metal housing and featuring a digital display, it can directly display data and easily set and show DMX addresses.

This device offers multiple types of DMX input/output ports, including RJ45, XLR, and standard screws. It provides a total of 6 PWM output channels, all with common anode configuration. The DMX channel quantity can be configured as either 1CH or 6CH, and the PWM output resolution ratio can be set to 8-bit or 16-bit. With adjustable decoding modes, the output PWM frequency ranges from 500Hz to 35KHz, and the output dimming curve gamma value can be adjusted from 0.1 to 9.9.

TECHNICAL DETAILS

Input Voltage	12-24 VDC
Output Current	6x6A
Output Power	6x(72-144)W
Dimensions	7.3"X3.3"X1.6"

Output PWM Frequency	500HZ - 35K HZ settable
Certifications	FCC / RoHS
Color	Black
Warranty	5-years limited warranty



LB-1009EWI-5CH RF+WiFi RGB+CCT Controller

The RF LED receiver LB-1009EWI-5CH is a 5-channel, fully functional constant voltage LED controller available with 12-36VDC and a maximum output of 5A per channel. It can drive RGB and dual-color (warm white and cold white) LED lighting with a single receiver when paired with an RGB and CCT remote.

In addition to RGB and CCT LEDs, the 5-channel RF receiver also supports monochrome, dual-color, RGB, and RGB lighting when paired with the corresponding remote or wall-mounted control.

It offers not only smooth brightness dimming function but also accurate color temperature and RGB color tone adjustment with PWM output. **Multiple zones can be controlled separately or synchronously with endless receivers in each zone.** Built-in changing patterns are available and can be saved to each zone. The brightness of each zone's R, G, B, W channels can be adjusted separately to achieve millions of colors.

When working with WiFi-RF converters, the RF receiver can be WiFi-controlled by an app installed on iOS or Android mobile devices.

TECHNICAL DETAILS

Input Voltage	12-36 VDC
Output Current	5x5A
Output Power	5x(60-180)W
Dimensions	6.6"X2.3"X1.1"

Frequency	869.5/916.5/434MHz
Certifications	FCC / RoHS
Color	White
Warranty	5-years limited warranty

