HHR8PL

8" ARCHITECTURAL CFL HORIZONTAL REMODEL DOWNLIGHT

DESCRIPTION

Designed for remodel applications. For fast and easy installation in existing plaster or mechanical ceilings. Four remodel clips are easily retractable for fixture removal if necessary.

1. LAMP HOLDER - Aluminum lamp holder effectively provides heat dissipation and ventilation. Unitized optics guarantees proper trim to housing installation. Toolless installation adjustability from either outside the housing or inside the housing.

2. JUNCTION BOX/BALLAST - UL listed for through-branch circuit wiring and has four 1/2" KO's, one 3/4" KO and four Romex knockouts with pry-out slots and strain clamps. Ballast and Junction Box are accessible from below, no tools required. Ballast supplied is manufactured by Philips Advance, Universal Technologies or Lutron Electronics.

3. MOUNTING FRAME - Die-formed construction for maximum heat dissipation and rust protection. Four pre-installed spring clips which secure the housing firly into ceiling to accommodate ceiling thickness from 1/2" to 1-3/8".

OPTICS

4. REFLECTOR - Self-flanged .050" aluminum reflector with low iridescent finish. Reflector provides 45-degree lamp-to-reflector image cutoff.

5. GROOVE BAFFLE - Self-flanged one-piece aluminum with concentric rings.

6. LENS - Choice of either tempered clear, tempered prismatic or tempered frosted lens fastened with two torsion springs for easy re-lamping. UL listed for wet or damp location.

LISTING

WATTAGE

1 LAMP

□ 1X13

🗌 1X18

1X26

1X32

1X42

HHR8PL

UL listed for through-branch circuit wiring and damp locations. Wet location only with lens trims.

Please visit our website for the most updated information on each product

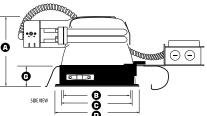
| | N | EN |
|-----|--------|----|
| en | | |
| C C | | |
| 1 | | |
| | | |
| | REMODI | |

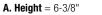
PROUDLY

SSEMBLED in

AMERICA

TRIM: 8501 REFLECTOR

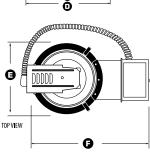




- B. Trim Aperture = 7-7/8"
- C. Cut-out = 8-1/8"
 - D. Trim Outside Diameter = 9'
- **E. Width** = 8 3/4"

SAME UAK+

- **F. Length** = 14 1/8'
- G. Flange = 2-1/4"



| LAMP BASE GUIDE (Sockets will accept all designated lamp bases listed.) | | | | | | |
|---|-------------------|--|---------------------------|---------|--|--|
| 13W | 18W | 26W | 32W | 42W | | |
| G24q-1 GX24q-1 | G24q-2 GX24q-2 | G24q-3 GX24q-3 GX24q-4 | GX24q-3 GX24q-4 | GX24q-4 | | |

HHR8PL - ITEM SELECTOR: (Please check the boxes below for the option desired)



Sample of Catalog Number: HHR8PL-1X32-E-MVOLT-EMG750-8501-CL-WH

Due to the changes of constant improvement in lighting technology, all details are subject to change without notice. Consult factory for up to date information.