Catalog Number:

Project Name:

Note:

FEATURES

- Energy efficient LED technology
- · Spec-grade thin design

BODY

- · Premium-grade, solid die-cast aluminum housing (also available in black or white powder coated)
- · Easily removable chevron directional indicators
- · Unique design allows double face conversion in the field
- · Quick-snap face plate closure

FACE

- One face is supplied; extra ones are optional
- · Letters are 6" and emit color in all directions
- · Knockout directional chevrons

MOUNTING

- Die cast mounting canopy included (provides top, end or back mount convenience)
- Universal wall mounting K/O pattern

ELECTRICAL

- Universal 120V or 277V dual input
- LED light source

LISTED

- UL 924, NFPA, NEC, State & Municipal
- · Damp location approved

ILLUMINATION

· Ultra-bright, energy efficient, long-lasting Red or Green LED.

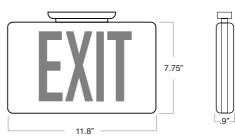
AVAILABLE OPERATIONS:

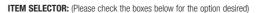
ELX-627 - LOW PROFILE LED DIE-CAST ALUMINUM EXIT SIGN W/ AC INPUT

• AC Input model offers a single circuit to be powered with main power source or back up source such as generator.

ELX-625 - LOW PROFILE LED DIE-CAST ALUMINUM EXIT SIGN W/ EMERGENCY BATTERY BACK-UP

- Emergency Battery Back-Up provides a minimum of 90 minutes illumination when AC power is lost.
- Charge rate/power "ON" LED indicator light and push-to-test switch for mandated code compliance testing.
- LVD (low voltage disconnect) prevents battery from deep discharge
- Internal solid-state transfer switch automatically connects the internal battery to LEDs for minimum 90-minute emergency illumination.
- · Fully automatic solid-state, two-rate charger initiates battery charging to recharge a discharged battery in 24 hours.





CA	TALOG#	LE	TTER COLOR
	ELX-627 LOW PROFILE LED DIE-CAST ALUMINUM		G - Green
	EXIT SIGN W/ AC INPUT		R - Red

ELX-625 LOW PROFILE LED DIE-CAST ALUMINUM П G - Green EXIT SIGN W/ EMERGENCY BATTERY BACK-UP П R - Red

ITEM SELECTOR: (Please check the boxes below for the option desired)

HOUSING COLOR			NO. OF FACES		
	AL - Natural Aluminum		1 - (1) Face		
	W - White		2 - (2) Faces		
	B - Black				

HOUSING COLOR



Due to the changes of constant improvement in lighting technology, all details are subject to change without notice. Consult factory for up to date information.

SPECIFIED:

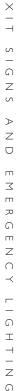
FI X.

CATALOG NO.

LETTER COLOR



NO. OF FACES





Ш



Nan

ELX-627 / ELX-625

Low Profile LED Die-Cast