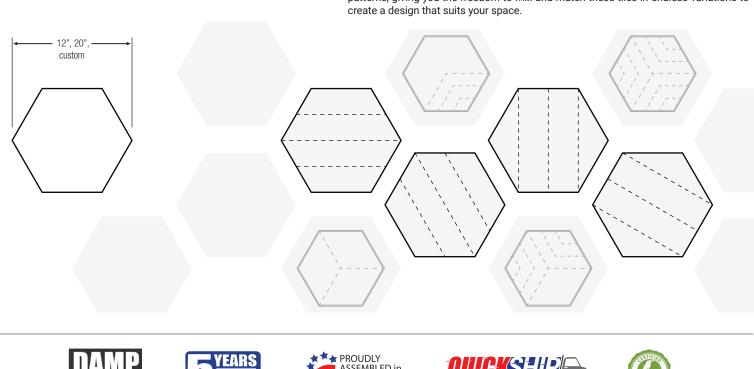


# DÉTACHÉ-SOFT Wall Tiles - HEX



Détaché are acoustic wall tiles. Place them on any surface to reduce the reverberation rate. Perfect for open-concept spaces to minimize distractions, increase focus, and bring a peace for everyone.



These hexagons are available in a large variety of colors and can be carved with simple patterns, giving you the freedom to mix and match these tiles in endless variations to





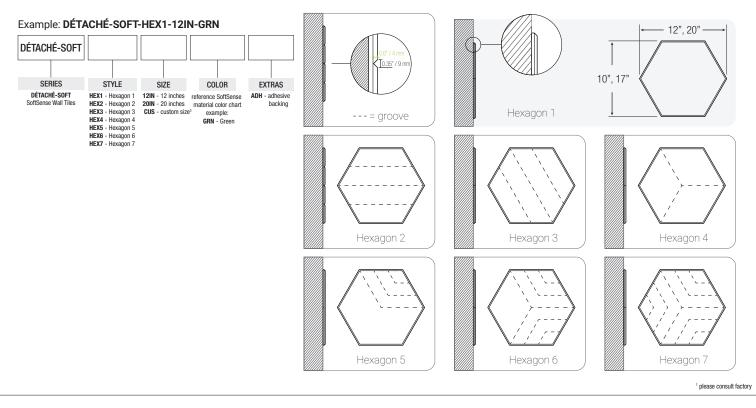






Due to changes of constant improvement in technology and methods, all details are subject to change without notice. Consult factory for up to date information.



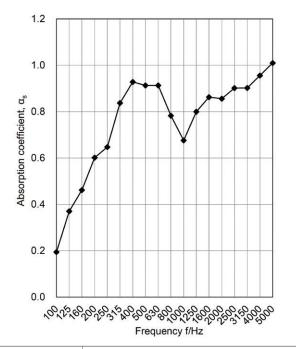


# **ACOUSTIC PANEL PERFORMANCE - 4' x 8' Panels**

Acoustic performance of specific fixture / product will greatly vary based on mounting, installation, and configuration in a space.

Noise Reduction Coefficient (NRC) - 0.75Weighted Sound Absorption Coefficient -  $a_w = 0.85$ 

NRC is a widely used standard to test sound absorption for 2-dimensional objects. It is the average absorption coefficient obtained from four key 1/3 octave frequencies: 250, 500, 1000, 2000 Hz.



# ACOUSTIC MATERIAL - 9mm / 0.35" Thickness

Our panels come in 4' x 8' and are made from 100% polyethylene terephthalate (PET), with 50% post-consumer recycled material. PET is a moisture resistant green product with no added chemicals, binders, adhesives or dyes.

# **MAINTENANCE / CARE**

Acoustic material can be cleaned with a clean, soft, lint-free cloth or a vacuum.

#### WARRANTY

Limited 5-year Warranty. Please consult factory.

#### LISTINGS

ASTM E-84 Fire Rated SCS Recycled Content Certified

#### **PRODUCT SPECIFICS**

exact size - 12IN = 304.8 mm x 263.965 mm exact size - 20IN = 500 mm x 433 mm weight < 1Ibs per tile

### **MINI GUIDE / ADVICE**

Consider the dimensions of your space and the direction in which you would like to place this product. *One side has a larger measurement than the other.* 

How would you prefer to mount this product? This product can be ordered with our adhesive backing or without if you wish to provide your own mounting method. You may use any type of adhesive that is appropriate for your space. You may also nail these to the surface that they will be applied to.

We advise ordering a few extras as back-up incase of any accidents and to cover any potentially exposed corners / edges.

# Recommended Field Cutting Method:

materials: cutting board, precision blade, metal ruler

- place product on cutting board and align ruler to where you need to cut
- do not try to force the blade to cut all the way through on the first cut
- you should be cutting through on the 2nd or 3rd cut



30.23



# DÉTACHÉ-SOFT Wall Tiles - HEX





11.30.23