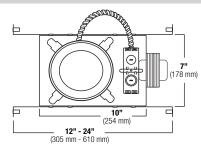
BL₆

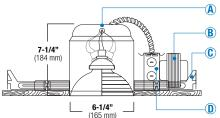
6" Low Voltage Non-IC Housing

LAMP WATTAGE: (1) MAXIMUM 12V 75W MR16/PAR36



DESIGNED FOR 2" X 8" JOIST CONSTRUCTION









BL6 - ITEM SELECTOR: (Please check the boxes below for the option desired)


WATTAGE	BALLAST	VOLTAGE	TRIM TYPE		BAFFLE	REFLECTOR	TRIM RING	MR 16 LENS FILTER	
□ 20W-MR16	☐ (M) Magnetic	□ 120	□ B1601	□ B1620	□ W	□ CL	□ WH	☐ BP8MR16-BL (Blue)	☐ BP8MR16-FR (Frosted)
☐ 35W -MR16	☐ (E) Electronic		□ B1607	□ B1621	□Р	□ RG	□ BK	☐ BP8MR16-GR (Green)	☐ BP8MR16-SP (Spread)
□ 50W -MR16	☐ (TOR) Toroidal*		□ B1627	□ B1619	□ SN	□ W	□ SN	☐ BP8MR16-PI (Pink)	☐ BP8MR16-SF (Soft Focus)
☐ 75W -MR16			□ B1605	□ B1663	□ СР	□ MB	□ CP	☐ BP8MR16-PU (Purple)	☐ BP8MR16-HC (Honey Comb)
☐ 35W -PAR36		OPTION	□ B1608	□ B1673	□ BZ	□ BZ	□ CH	☐ BP8MR16-DL (Day Light)	☐ BP8MR16-LI (Linear)
□ 50W -PAR36		☐ AT (Air-Shut)	□ B1606	□ B1683		□ CP	□ PB	☐ BP8MR16-YE (Yellow)	☐ BP8MR16-SOL (Solite)
			□ B1602	□ B1643		□ SN	□ BZ	☐ BP8MR16-AM (Amber)	☐ BP8MR16-CL (Clear)
			□ B1603	□ B1644		□ SHZ		☐ BP8MR16-OR (Orange)	☐ BP8MR16-UV (Ultraviolet)
			□ B1651	□ B1642				☐ BP8MR16-RE (Red)	
			□ B1661	□ B1664					
			□ B1656	□ B1665					
			□ B1645						

*TOR -Toroidal available only in BL6-50W-TOR-120V

Specifications:

BL6						-		-	-	-
	WATT	BALLAST	VOLTAGE	OPTION	TRIM TYPE	BAFFLE	REFLECTOR	TRIM/RING	FILTER (1)	FILTER (2

Sample of Catalog Number: BL6-20W-E-B1607W-WH-BP8MR16-BL

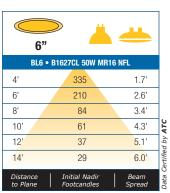


DESCRIPTION

Low voltage, thermally protected, specification grade recessed housing. For new construction non-insulated ceilings or where insulation can be kept 3" from housing. Accommodates up to 75W MR16 lamps or PAR36 lamps. Furnished with preinstalled adjustable bar hangers. Junction box is provided with four ½" KOs, one ¾" KO and four Romex knockouts with strain relief.

A. HOUSING - High temperature painted 22 gauge cold rolled steel dissipation and rust protection. Adjusts vertically in plaster frame to accommodate 1/2" to 1-3/8" ceilings. Accommodate lamps up to 75W depending on trim used.

- B. TRANSFORMER Enhanced in heat dissipating cover, to provide noise free operation. Attached to junction box cover so it may be serviced from below the ceiling. Thermally protected.
- M-Class H dimming magnetic transformer.
- E-Class II dimming electronic transformer (LighTech part #LET 75 BF)
- TOR-Class H dimming toroidal transformer, providing 35% more lumens than traditional transformers. Constructed of M3 grade silicone steel. (Must use dimmers rated for electromagnetic transformer)
- C. BAR HANGERS Preinstalled bar hangers allow housing to be positioned and locked at any point within a 24" joist span. They can be positioned on either the long or short axis of the housing and can be shortened for 12" joists. They contain a double-headed real nail for 20° downward angle for better contact, and the 90° pivoting mounting plate makes installation fast and accurate. Bar hangers can fit onto T-Bar spline with additional slots and holes for special mounting methods if necessary.
- D. JUNCTION BOX listed for through-branch circuit wiring and has four 1/2" KOs, one 3/4" KO and four Romex knockouts with true pry-out slots and strain clamps.



BEAM DIA MEASURED AT 50% OF NADIR E C

FEATURES

- Integral low voltage magnetic transformer improves lamp life and lighting quality.
- Thermally Protected Non-IC housing.
- · Designed for accent and task lighting applications.
- · Wire through junction box.
- · Dependable, favorable design and effortless installation.
- 7-1/4" height allows use in 2" x 8" joist construction.
- Special screw on the frame locks bar hangers in place which prevents the housing from any movement once installed.

OPTIONS

- 1. AIR-SHUT
- · Gasket to prevent air flow from heated or air conditioned spaces.
- . Meets all national air flow requirements.

BAF	FLE	REFL	ECTOR	TRIM	1/RING		
W	White	CL	Chrome	WH	White		
P	Black	RG	Gold	BK	Black		
SN	Satin Nickel	W	White	SN	Satin Nickel		
CP	Copper	MB	Black	CP	Copper		
BZ	Bronze	BZ	Bronze	CH	Chrome		
		CP	Copper	PB	Polish Brass		
		SN	Satin Nickel	BZ	Bronze		
		SHZ	Satin Haze				
45							

Specifications and Dimensions

Low Voltage Trims

(LAMP WATTAGE: 75W 12V MR16 / 50W-PAR36)

Catalog Number:	
Project Name:	Туре:
Note:	elite

B1601W-WH **ADJUSTABLE SPOT (30° TILT)**







RING FINISH: WH, BK, SN, CP, CH, PB, BZ

B1607CP-CP

STEPPED BAFFLE (30° TILT)





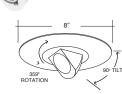
REFLECTOR FINISH: CL. RG. W. MB. CP







TRIM FINISH: WH, BK, SN, CP, CH, PB, BZ



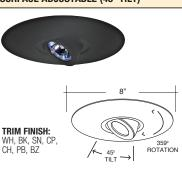
B1608WH **SURFACE ADJUSTABLE (75° TILT)**

RING FINISH:

WH, BK, SN, CP, CH, PB, BZ



B1606BK SURFACE ADJUSTABLE (45° TILT)



B1602WH **SLOT APERTURE (30° TILT)**

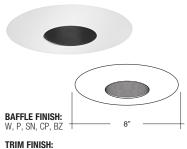


TRIM FINISH:

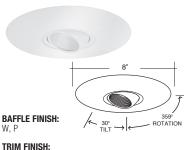
B1603P-WH **PINHOLE BAFFLE**



B1651P-WH STEPPED BAFFLE



B1661W-WH **ADJUSTABLE EYEBALL**

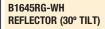


TRIM FINISH:





TRIM FINISH: WH, BK, SN, CP, CH, PB, BZ





TRIM FINISH: WH, BK, SN, CP, CH, PB, BZ

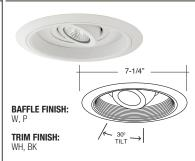
SEMI FROSTED SHOWER TRIM (30° TILT)



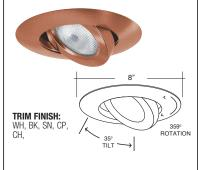
ADJUSTABLE SPOT (90° TILT)



ADJUSTABLE SPOT (30° TILT)

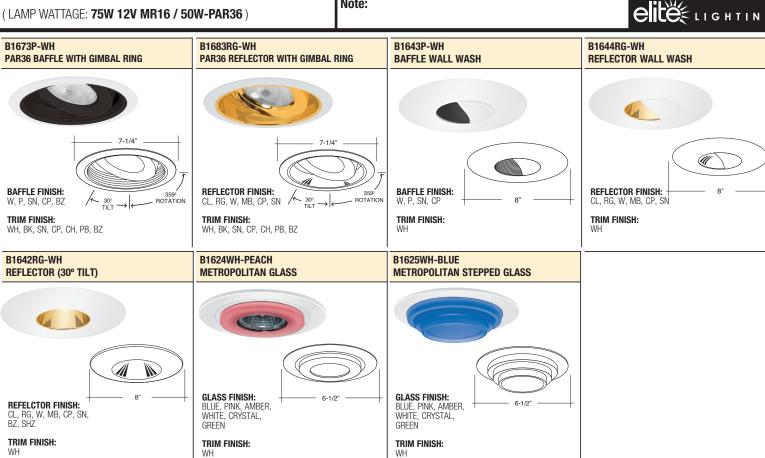


PAR36 GIMBAL RING



6" **Low Voltage Trims**

Catalog Number:	
Project Name:	Туре:
Note:	elite



BAFFLE		REFI	LECTOR	TRIM RING		
W	White	CL	Chrome	WH	White	
P	Black	RG	Gold	BK	Black	
SN	Satin Nickel	W	White	SN	Satin Nickel	
CP	Copper	MB	Black	CP	Copper	
BZ	Bronze	CP	Copper	CH	Chrome	
		SN	Satin Nickel	PB	Polish Brass	
				BZ	Bronze	

*For custom baffle, reflector, trim ring, glass color and lens options, please consult factory.