INPUT VOLT. INPUT FREQ. WATT CRI COLOR TEMP. LUMENS 120 50/60Hz 7W 80.0 2700°K/3000°K 390

BL3-HRS1260M

3" MINIATURE DEDICATED MR16 LED NON-IC HOUSING

SPECIFICATION

HOUSING - High temperature painted 22 gauge deep drawn single piece housing. Adjusts vertically in plaster frame to accommodate 1/2" to 1-3/8" ceiling.

DRIVER - Class II dimming electronic driver.

BAR HANGERS - Preinstalled bar hangers allow housing to be positioned and locked at any point within a 24" joist span and can be shortened for 12" joists. They contain a double-headed real nail for secure attachment into the joist. Bar hanger nails are installed on a 20° downward angle for better contact, and the 90° pivoting mounting plate makes installation fast and accurate. Bar hangers can fit onto T-Bar spline with additional slots and holes for special mounting methods if necessary.

JUNCTION BOX - through-branch circuit wiring and has four 1/2" KOs, one 3/4" KO and four Romex knockouts with true pry-out slots and strain clamps.

OPTION

- 1. AIR-SHUT-
- Gasket to prevent air flow from heated or air conditioned spaces.
- Meets all national air flow requirements.



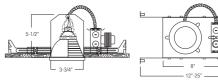






DESCRIPTION

Developed especially for LED MR16 lamp applications. Crafted for sustainability and environmentally sensitive applications. Five times the life expectancy of halogen MR16 with 80% energy savings. Small aperture LED MR16 dedicated, thermally protected, New Construction Non insulated ceilings or where insulation can be kept 3" from the housing, furnished with preinstalled adjustable bar hangers.





3"

| RI | 3R- | HRS | 1260N | Λ |
|----|-----|-----|-------|---|

INPUT VOLT. INPUT FREQ. WATT CRI COLOR TEMP. LUMENS 120 50/60Hz 7W 80.0 2700%/3000% 390

GE MR16 LED LAMP INCLUDED

☐ LED7DMR16/830/15

☐ LED7DMR16/830/25

☐ LED7DMR16/830/35
☐ LED7DMR16/NFL/TP

3" MINIATURE **DEDICATED MR16 LED** NON-IC REMODEL HOUSING

ASSEMBLED in AMERICA

SPECIFICATION

TYPE

BL3-HRS1260M

HOUSING - High temperature painted 22 gauge deep drawn single piece housing.

DRIVER - Class II dimming electronic driver.

JUNCTION BOX - through-branch circuit wiring and has eight 1/2" KOs and four Romex knockouts with strain relief.

INSTALLATION - Three preinstalled spring clips which secure the housing firmly into ceiling to accommodate different ceiling thickness from 1/2" to 1-3/8".

OPTION:

- 1. AIR-SHUT-
- Gasket to prevent air flow from heated or air conditioned spaces.
- Meets all national air flow requirements.



DESIGNED FOR 2" X 6" JOIST CONSTRUCTION

DESCRIPTION

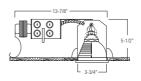
Developed especially for LED MR16 lamp applications. Crafted for sustainability and environmentally sensitive applications. Five times the life expectancy of halogen MR16 with 80% energy savings. Small aperture LED MR16 dedicated, thermally protected, For Remodel Construction with three remodel clips are easily retractable for fixture removal if necessary. Non insulated ceilings or where insulation can be kept 3" from the housing.

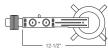







| ТҮРЕ | GE MR16 LED LAMP INCLUDED | | GE OPTION |
|---------------|---|--------|---------------|
| BL3R-HRS1260M | ☐ LED7DMR16/830/15 ☐ LED7DMR16/ ☐ LED7DMR16/830/25 ☐ LED7DMR16/ ☐ LED7DMR16/830/35 ☐ LED7DMR16/ ☐ LED7DMR16/NFL/TP | 827/25 | O AT Air-Shut |











B1303WH





















HOUSING COMPATIBILITY GUIDE:





RG Gold

W

MB

White

Black

ΒZ

CP

SN

Bronze

Copper

Satin Nicke

Satin Haze

WH

RK

SN

CP

White

Rlack

Copper

Satin Nickel

| GUIDE | HOUSING COMPATIBILITY | MAX. LAMP WATTAGE |
|-------|---------------------------|-------------------|
| 1 | BL3IC, BL3, BL3R | 50W 12V MR16 |
| 2 | BL3-75 | 75W 12V MR16 |
| 3 | G3IC, G3, G3R | 50W 120V GU10 |
| 4 | BL30IC-E, BL3E-S, BL3RE-S | 35W 12V MR16 |
| | RING/TRIM FINISH: | General |

CH

PR

ΒZ

Chrome

Bronze

Polish Brass



Black

Copper

Satin Nickel

SN

Lighting

Wall Wash

Accent

Task Lighting







1 2 3

HOUSING COMPATIBILITY GUIDE

MR16 LENS FILTER BP8MR16-BL BLUE BP8MR16-GR GREEN BP8MR16-PI PINK BP8MR16-PU PURPLE BP8MR16-DL DAY LIGHT

BP8MR16-YE BP8MR16-AM BP8MR16-OR BP8MR16-RE

HOUSING COMPATIBILITY GUIDE:

1 2 3

YFI I OW ΔMRFR ORANGE



1 2 3

HOUSING COMPATIBILITY GUIDE



4. BP8MR16-HC

TYPE **FROSTED** SPREAD SOFT FOCUS HONEY COMB

CAT. # 5. **BP8MR16-LI** 6. BP8MR16-SOL 7. BP8MR16-CL 8. BP8MR16-UV

HOUSING COMPATIBILITY GUIDE:

1 2 3

TYPE LINFAR SOLITE CLEAR ULTRAVIOLET

INCH LOW VOLTAGE DIAMOND COLLECTION TRIMS

3-inch Recessed Diamond Collection

The new crystal collection from Elite Lighting is more than just a trim, it's a form of art. Brilliant crystal jewels are aligned perfectly to provide a unique and sophisticated appearance to any space. Enhance the appearance of hallways, lobbies or waiting areas into an elegant appealing space. Different size crystals, along with a variety of colors make the Crystal Collection a beautiful masterpiece.





- with enhanced clear crystals • Internal gasket prevents light leakage
- · Chrome trim finish standard on all trims

HOUSING COMPATIBILITY GUIDE:

1234





DESCRIPTION:

- · All die-cast construction with enhanced clear crystals
- Internal gasket prevents light leakage
- · Chrome trim finish standard on all trims

HOUSING COMPATIBILITY GUIDE:



Topaz I





B1359CH



B1353CH

DESCRIPTION:

· All die-cast construction

HOUSING COMPATIBILITY GUIDE:

1234

B1356CH

Emerald I

DESCRIPTION:

· All die-cast construction

HOUSING COMPATIBILITY GUIDE:

1 2 3 4

with enhanced color crystals

• Internal gasket prevents light leakage

· Chrome trim finish standard on all trims

with enhanced clear crystals

· Internal gasket prevents light leakage

· Chrome trim finish standard on all trims

Ruby II



DESCRIPTION:

- All die-cast construction with enhanced color crystals
- Internal gasket prevents light leakage
- · Chrome trim finish standard on all trims

HOUSING COMPATIBILITY GUIDE:











DESCRIPTION:



with enhanced color crystals

· Internal gasket prevents light leakage

· Chrome trim finish standard on all trims



B1354CH

Sapphire I



DESCRIPTION:

- · All die-cast construction with enhanced clear crystals
- · Internal gasket prevents light leakage
- · Chrome trim finish standard on all trims
- HOUSING COMPATIBILITY GUIDE:









B1357CH

Emerald II



DESCRIPTION:

- · All die-cast construction with enhanced amber crystals
- Internal gasket prevents light leakage
- · Chrome trim finish standard on all trims

HOUSING COMPATIBILITY GUIDE









B1360CH Onyx



DESCRIPTION:

- · All die-cast construction with frosted glass
- · Internal gasket prevents light leakage
- · Chrome trim finish standard on all trims

HOUSING COMPATIBILITY GUIDE











| FINISH TRIM | TRIM OUTSIDE DIA. |
|-------------|-------------------|
| CH - Chrome | 3-7/8" |
| | |

| FINISH TRIM | TRIM OUTSIDE DIA. |
|---------------------|-------------------|
| CH - Chrome | 3-7/8" |
| General Lighting | Task Lighting |

| GUIDE | HOUSING COMPATIBILITY | MAX. LAMP WATTAGE |
|-------|-----------------------------------|-------------------|
| 1 | BL3IC, BL3, BL3R | 50W 12V MR16 |
| 2 | BL3-75 | 75W 12V MR16 |
| 3 | G3IC, G3, G3R | 50W 120V GU10 |
| 4 | BL3ICE-S, BL30IC, BL3E-S, BL3RE-S | 35W 12V MR16 |

