
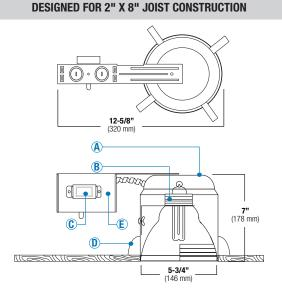
B5PLRIC

5" Compact Fluorescent IC Remodel Housing

LAMP WATTAGE: UP TO 26W



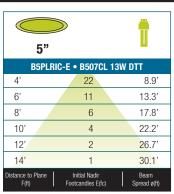


DESCRIPTION

Thermally protected, IC rated specification grade remodel compact fluorescent recessed housing. For remodeling installations where housing will be in direct contact with insulation. Accommodates (1) 9W, 13W, 18W or 26W compact fluorescent lamp. For fast and easy installation in existing plaster or mechanical ceilings from ½" to 1-3/8" thick. Four remodel clips are easily retractable for fixture removal if necessary. Junction box is provided with eight ½" KOs and four Romex knockouts with strain relief.

SPECIFICATION

- A. HOUSING Die-formed all aluminum construction for maximum heat dissipation and rust protection.
- B. SOCKET One vertically mounted plug-in socket. Unitized optics guarantees proper trim to housing installation. Tool-less installation adjusts from inside the housing.
- C. BALLAST Thermally protected, current controlled ballast, will produce full light output, increase lamp life with no noise and flicker. Ballast supplied is manufactured by Advance.
- D. INSTALLATION Four Preinstalled spring clips which secure the housing firmly into ceiling to accommodate ceiling thickness from 1/2" to 1-3/8".
- E. JUNCTION BOX feed through wiring provided with eight 1/2" KOs and four Romex knockouts with strain



BEAM DIA, MEASURED AT 50% OF NADIR F.C.

FEATURES

- Thermally Protected remodel compact fluorescent IC housing.
- · Integral fluorescent ballast.
- Unit slips through 5-1/2" ceiling opening.
- · Four Preinstalled spring clips which secure the housing firmly into ceiling to accommodate ceiling thickness from 1/2" to 1-3/8".
- · Can be installed from below the ceiling.
- · Wire through junction box.
- Dependable, favorable design and effortless installation.
 7" height allows use in 2" x 8" joist construction.

OPTIONS

AIR-SHUT

- · Gasket to prevent air flow from heated or air conditioned spaces.
- Meets all national air flow requirements.





B5PLRIC - ITEM SELECTOR: (Please check the boxes below for the option desired)

WATTAGE	BALLAST	VOLTAGE	EMERGENCY OPTIONS	TRIM TYPE		BAFFLE	REFLECTOR	TRIM/RING	GLASS
□ 9W	☐ (E) Electronic	☐ MVOLT (120/277)	☐ EMG 750 (750 Lumens) ⁶	□ B530	□ B542	□ W	□ CL	□ WH	Green
□ 13W	☐ (M) Magnetic ¹	□ 120	☐ EMG 1300 (1300 Lumens) ⁶	□ B507	□ B504L	□Р	□ RG	□ вк	☐ Yellow
□ 18W	☐ (S) Energy Star ²	□ 277	☐ EMG-D-750 (750 Lumens) ⁷	□ B565	□ B501L	□ SN	□ W	□ SN	☐ Pink
□ 26W			☐ ICE-1300 (1300 Lumens) ⁸	□ B520	□ B505L	□ СР	□ MB	□ CP	☐ Brown
				□ B525		□ BZ	□ BZ	□ CH	☐ Navy Blue
				□ B504			□ CP	□ PB	☐ Orange
	DIMMING	AIR-SHUT	OTHER OPTIONS	□ B501			□ SN	□ BZ	□ Blue
	☐ Mark 7 ³	□ AT	□ FUSE 9	□ B505			□ SHZ		☐ White
	☐ Mark 10 ⁴		☐ RIF 10	□ B535					□ Red
	☐ Lut-E (EC3D) ⁵			□ B536					
	☐ REB-DIM-120			□ B541					

(Note: CA Title 24 approved only if ordered with electronic ballast and Air-Shut.) 1- (M) Magnetic = Available only in 9W fixture and not available in MVOLT • 2 - (S) Energy Star = Available on selected fixtures only, please see list above • 3 - MARK 7 = Not available in 9W, 13W, 57W, 70W • 4 - MARK 10 = Not available in 9W, 13W, 57W, 70W, must specify voltage • 5 - LUT-E (ECSD) = Not available in 9W, 13W, 57W, 70W • 6 - EMG = Emergency battery pack w/ remote test switch • 7 - EMG-D = Emergency battery pack w/ remote test switch for damp location • 8 - ICE = Emergency battery pack w/ remote test switch • 7 - EMG-D = Emergency battery pack w/ remote test switch for damp location • 8 - ICE = Emergency battery pack w/ remote test switch • 7 - EMG-D = Emergency battery pack w/ remote test switch • 7

_				
Sp	ecit	icat	ions	

WH BK SN CP CH PB BZ Black RG Gold Black SN CP BZ Satin Nickel Copper W MB BZ White Black Satin Nickel Copper **B5PLRIC** Bronze Chrome CP SN SHZ Copper Satin Nickel Polish Brass VOLTAGE AIR-SHUT **EMERGENCY** TRIM TYPE REFLECTOR Satin Haze

Sample of Catalog Number: B5PLRIC-26W-E-MV0LT-EMG750-B530W-WH

*For custom baffle, reflector, trim ring, glass color and lens options, please consult factor



CFL Trims

(LAMP WATTAGE: **UP TO 26W**)

Catalog Number:	
Project Name:	Туре:
Note:	elite





AVAILABLE COLOR COMBINATIONS: CP-CP, SN-SN, W-WH, P-WH, P-BK, BZ-BZ



B507RG-WH REFLECTOR



AVAILABLE COLOR COMBINATIONS: CP-CP, W-WH, RG-WH, MB-WH, CL-WH, MB-BK, RG-PB, CL-CH

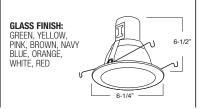






B520-NAVY BLUE GLASS TRIM





B525W-WH **BAFFLE WITH FROSTED DOME**







B504WH SHOWER TRIM



B501CP **METAL ALBALITE LENS**





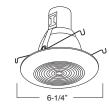


B505SN METAL FRESNEL LENS





TRIM/RING FINISH: WH, BK, SN, CP, CH. BZ



B535P-WH **BAFFLE WITH ALBALITE LENS**

P-WH, P-BK





B536W-WH **BAFFLE WITH FRESNEL LENS**





B541RG-WH REFLECTOR WITH ALBALITE LENS



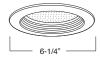




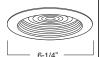




AVAILABLE COLOR COMBINATIONS: CP-CP, SN-SN, W-WH, P-WH, P-BK



AVAILABLE COLOR COMBINATIONS: CP-CP, SN-SN, W-WH, P-WH, P-BK

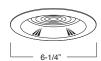


AVAILABLE COLOR COMBINATIONS: CP-CP, W-WH, RG-WH, MB-BK, CL-WH, MB-BK, RG-PB, CI -CH



AVAILABLE COLOR





B501L PLASTIC ALBALITE LENS



B504L PLASTIC SHOWER TRIM



6-1/4"

B505L PLASTIC FRESNEL LENS





