B5PLIC

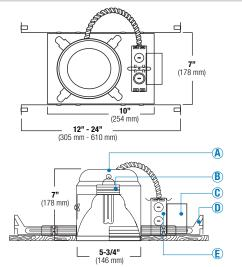
5" Compact Fluorescent IC Housing

Catalog Nulliber:					
Project Name:	Туре:				
Note:	elite				

LAMP WATTAGE: UP TO 26W



DESIGNED FOR 2" X 8" JOIST CONSTRUCTION



DESCRIPTION

Catalan Numbar

Thermally protected, specification grade compact fluorescent IC housing. For new construction where housing will be in direct contact with insulation. Accommodates (1) 9W, 13W, 18W or 26W compact fluorescent lamp. Furnished with preinstalled adjustable bar hangers. Junction box is provided with four ½" KOs, one 34" KO and four Romex knockouts with strain relief.

SPECIFICATION

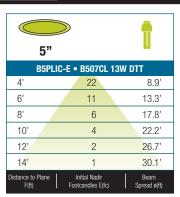
A. HOUSING - Die formed aluminum construction for for maximum heat dissipation and rust protection. Adjusts vertically in plaster frame to accommodate 1/2" to 1-3/8" ceilina.

B. SOCKET - One vertically mounted plug-in socket. Unit-ized optics guarantees proper trim to housing installation. Tool-less installation adjusts from inside the housing.

C. BALLAST - Thermally protected, current controlled ballast, will produce full light output, increase lamp life with no noise and flicker. Ballast supplied is manufactured by Advance.

D. BAR HANGERS - Preinstalled bar hangers allow housing to be positioned and locked at any point within a 24" joist span. They can be positioned on either the long or short axis of the housing and can be shortened for 12" joists. They contain a double-headed real nail for 20° downward angle for better contact, and the 90° pivoting mounting plate makes installation fast and accurate. Bar hangers can fit onto T-Bar spline with additional slots and holes for special mounting methods if necessary.

E. JUNCTION BOX - through-branch circuit wiring and has four ½" KOs, one ¾" KO and four Romex knockouts with true pry-out slots and strain clamps.



BEAM DIA, MEASURED AT 50% OF NADIR F.C.

FEATURES

- . Thermally Protected compact fluorescent IC housing.
- · Integral fluorescent ballast.
- Wire through junction box.
- Preinstalled adjustable bar hanger.
- Dependable, favorable design and effortless installation.
- 7" height allows use in 2" x 8" joist construction.
- · Special screw on the frame locks bar hangers in place which prevents the housing from any movement once installed

OPTIONS AIR-SHUT

- · Gasket to prevent air flow from heated or air conditioned spaces.
- · Meets all national air flow requirements.





B5PLIC - ITEM SELECTOR: (Please check the boxes below for the option desired)

WATTAGE	BALLAST	VOLTAGE	EMERGENCY OPTIONS	TRIM TYPE		BAFFLE	REFLECTOR	TRIM/RING	GLASS
□ 9W	☐ (E) Electronic	☐ MVOLT (120/277)	☐ EMG 750 (750 Lumens) ⁶	□ B530	□ B542	□ W	□ CL	□ WH	☐ Green
□ 13W	☐ (M) Magnetic ¹	□ 120	☐ EMG 1300 (1300 Lumens) ⁶	□ B507	□ B504L	□Р	□ RG	□ вк	☐ Yellow
□ 18W	☐ (S) Energy Star ²	□ 277	☐ EMG-D-750 (750 Lumens) ⁷	□ B565	□ B501L	□ SN	□ W	□ SN	☐ Pink
□ 26W			☐ ICE-1300 (1300 Lumens) ⁸	□ B520	□ B505L	□ CP	□ MB	□ CP	☐ Brown
				□ B525		□ BZ	□ BZ	□ CH	☐ Navy Blue
				□ B504			□ CP	□ PB	☐ Orange
	DIMMING	AIR-SHUT	OTHER OPTIONS	□ B501			□ SN	□ BZ	☐ Blue
	☐ Mark 7 ³	□ AT	☐ FUSE 9	□ B505			□ SHZ		☐ White
	☐ Mark 10 ⁴		☐ RIF 10	□ B535					☐ Red
	☐ Lut-E (EC3D) ⁵			□ B536					
	☐ REB-DIM-120			□ B541					

(Note: CA Title 24 approved only if ordered with electronic ballast and Air-Shut.) 1- (M) Magnetic = Available only in 9W fixture and not available in MVOLT • 2 - (S) Energy Star = Available on selected fixtures only, please see list above • 3 - MARK 7 = Not available in 9W, 13W, 57W, 70W • 4 - MARK 10 = Not available in 9W, 13W, 57W, 70W, must specify voltage • 5 - LUT-E (ECSD) = Not available in 9W, 13W, 57W, 70W • 6 - EMG = Emergency battery pack w/ remote test switch • 7 - EMG-D = Emergency battery pack w/ remote test switch for damp location • 8 - ICE = Emergency battery pack w/ remote test switch • 7 - EMG-D = Emergency battery pack w/ remote test switch for damp location • 8 - ICE = Emergency battery pack w/ remote test switch • 7 - EMG-D = Emergency battery pack w/ remote test switch • 7

WH BK SN CP CH PB BZ Black RG Gold Black **Specifications:** Satin Nickel Copper W MB BZ White Black Satin Nickel Copper CP BZ **B5PLIC** Bronze Chrome Copper Satin Nickel Polish Brass VOLTAGE AIR-SHUT **EMERGENCY** TRIM TYPE REFLECTOR RING Satin Haze

Sample of Catalog Number: B5PLIC-26W-E-MV0LT-EMG750-B530W-WH

*For custom baffle, reflector, trim ring, glass color and lens options, please consult factor



CFL Trims

(LAMP WATTAGE: **UP TO 26W**)

Catalog Number:	
Project Name:	Туре:
Note:	elite





AVAILABLE COLOR COMBINATIONS: CP-CP, SN-SN, W-WH, P-WH, P-BK, BZ-BZ



B507RG-WH REFLECTOR



AVAILABLE COLOR COMBINATIONS: CP-CP, W-WH, RG-WH, MB-WH, CL-WH, MB-BK, RG-PB, CL-CH

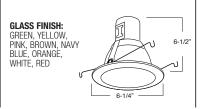






B520-NAVY BLUE GLASS TRIM





B525W-WH BAFFLE WITH FROSTED DOME







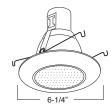
B504WH SHOWER TRIM



B501CP **METAL ALBALITE LENS**





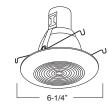


B505SN METAL FRESNEL LENS





TRIM/RING FINISH: WH, BK, SN, CP, CH. BZ



B535P-WH **BAFFLE WITH ALBALITE LENS**

P-WH, P-BK





B536W-WH **BAFFLE WITH FRESNEL LENS**





B541RG-WH REFLECTOR WITH ALBALITE LENS



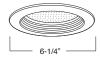




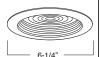




AVAILABLE COLOR COMBINATIONS: CP-CP, SN-SN, W-WH, P-WH, P-BK



AVAILABLE COLOR COMBINATIONS: CP-CP, SN-SN, W-WH, P-WH, P-BK

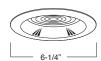


AVAILABLE COLOR COMBINATIONS: CP-CP, W-WH, RG-WH, MB-BK, CL-WH, MB-BK, RG-PB, CI -CH



AVAILABLE COLOR





B501L **PLASTIC ALBALITE LENS**



B504L PLASTIC SHOWER TRIM



6-1/4"

B505L PLASTIC FRESNEL LENS





