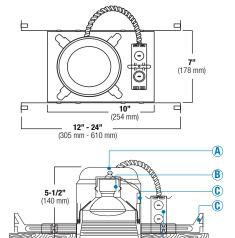
B25IC-AT 5" Shallow IC Housing

LAMP WATTAGE: (1) MAXIMUM 50W R/PAR30, 40W A19



DESIGNED FOR 2" X 6" JOIST CONSTRUCTION



5-3/4" (146 mm)

DESCRIPTION

Note:

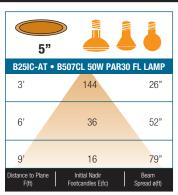
Catalog Number:

Project Name:

For new construction. Thermally protected, IC rated specification grade recessed housing. Accommodates up to 50W PAR30, R30 lamps and 40W A19 lamps. Furnished with preinstalled adjustable bar hangers. Junction box is provided with four ½" KOs, one ¾" KO and four Romex knockouts with strain relief.

SPECIFICATION

- **A. HOUSING** Die-formed all aluminum construction for maximum heat dissipation and rust protection. Adjusts vertically in plaster frame to accommodate $\frac{1}{2}$ " to 1-3/8" ceiling.
- **B. SOCKET** Medium base screw shell porcelain socket snaps into trim to allow usage of different lamp types, as well as proper and consistent lamp positioning.
- **C. BAR HANGERS** Preinstalled bar hangers allow housing to be positioned and locked at any point within a 24" joist span. They can be positioned on either the long or short axis of the housing and can be shortened for 12" joists. They contain a double-headed real nail for 20° downward angle for better contact, and the 90° pivoting mounting plate makes installation fast and accurate. Bar hangers can fit onto T-Bar spline with additional slots and holes for special mounting methods if necessary.
- **D. JUNCTION BOX** through-branch circuit wiring and has four ½" KOs, one ¾" KO and four Romex knockouts with true pry-out slots and strain clamps.
- **E. THERMAL PROTECTION** Standard thermal protection device guards against improper installation, overlamping and misuse of insulation material.



elite Lighting

Type:

BEAM DIA. MEASURED AT 50% OF NADIR F.C.

FEATURES

- Thermally Protected IC housing.
- Wire through junction box.
- Preinstalled adjustable bar hanger.
- Dependable, favorable design and effortless installation.
- 5 ½" height allows use in 2" x 6" joist construction.
- Special screw on the frame locks bar hangers in place which prevents the housing from any movement once installed.
- Preinstalled socket cap provides electrical contact protection against dust, paint and over spray.

OPTIONS AIR-SHUT

- Gasket to prevent air flow from heated or air conditioned spaces.
- Meets all national air flow requirements.



ITEM SELECTOR: (Please check the boxes below for the option desired)

TEM SELECTION. (Flease clieck tile boxes below for tile option desired)									
ТҮРЕ	AIR-SHUT	OPTION	TRIM TYPE	BAFFLE	REFLECTOR	TRIM/RING			
B25IC	□ AT	☐ (W) With quick connects	□ B531	□ W	□ CL	□ WH			
			□ B508	□ P	□ RG	□ BK			
			□ B563	□ SN	□ W	□ SN			
			□ B502	□ CP	□ MB	□ CP			
			□ B514	□ BZ	□ BZ	□ CH			
					□ CP	□ PB			
					□ SN	□ BZ			
					□ SHZ				

Specifications:

B25IC

AIR-SHUT OPTION TRIM TYPE BAFFLE REFLECTOR TRIM/RING

N

BAFFLE W W P Bla REFLECTOR TRIM/RING WH BK SN CP CH PB BZ Black Gold Black SN CP BZ W MB BZ CP SN Satin Nickel Black Bronze Copper Copper Chrome Copper Polish Brass Satin Haze

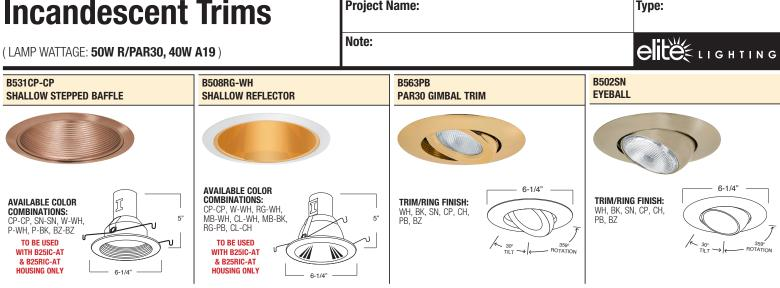
*For custom baffle, reflector, trim ring, glass color and lens options, please consult factory



Sample of Catalog Number: B25IC-AT-W-B531-W-WH

Incandescent Trims

Catalog Number:	
Project Name:	Туре:
Note:	





BAFFLE		REFLECTOR		TRIM RING	
W	White	CL	Chrome	WH	White
Р	Black	RG	Gold	BK	Black
SN	Satin Nickel	W	White	SN	Satin Nickel
CP	Copper	MB	Black	CP	Copper
BZ	Bronze	CP	Copper	CH	Chrome
		SN	Satin Nickel	PB	Polish Brass
				BZ	Bronze

*For custom baffle, reflector, trim ring, glass color and lens options, please consult factory.