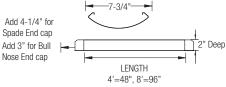
T8/T5 ARCHITECTURAL SUSPENDED LINEAR FLUORESCENT DIRECT/INDIRECT SYSTEM











Male & Female for Continuous Row Mounting







APPLICATION:

Open office space ambient lighting for virtually glare-free and shadow-free illumination. General lighting for offices with computer screens, meeting rooms, schools and other institutions.

PRODUCT FEATURES:

- Designed to mount on exact 4-foot and 8-foot centers; joiners will accept stems, "V" cable and power cords
- Computer-designed optical system that maximizes the output of T8/T5-lamps while producing very wide distribution for even ceiling brightness with mounting from 12 to 18 inches from the ceiling, total fixture efficiency 80.7%
- Two die-cast aluminum designs available: "spade" and "bullnose" configurations, these are bolted to the die-cast joiners for a complete architectural look
- Fixtures are shipped with die-cast aluminum joiners installed for suspension and structural continuity
- Fixtures are designed with perforated section that provide limited downlight contribution and add a horizontal glow to the fixture design
- CEE qualified ballast comes standard on most fixture options (Consult factory for details)

MOUNTING:

Pre-drilled mounting holes come standard on every fixture for cable suspension system and power cord every 4' and 8'.

DIMMING:

Various dimming ballast are available upon request, including Advance Mark 10, Mark-7, Lutron ECO-10 and Lutron Hi-Lume ballast.

Male and Female 18-gauge 6-wire plug connectors are included with every fixture to allow for simple hassle-free continuous wiring. Each fixture must be installed male to female.

LISTING

UL/C-UL listed to US and Canadian standards

Guaranteed for one year against mechanical defects

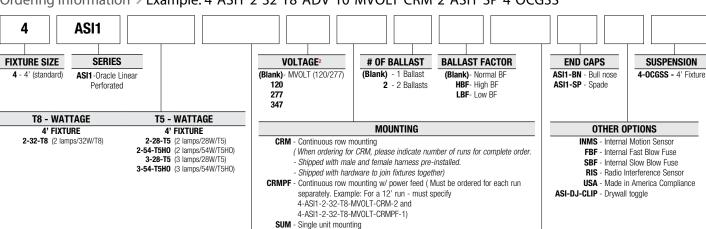
FINISHES:

• White 20-gauge roll-formed steel housing

OPTIONAL FEATURES:

- Fixtures can be wired for 2-lamp operation on each 4' section
- Adjustable cable suspension system provides a fast installation into a variety of interior heights, including sloped ceilings
- NEC required ballast disconnect is standard

Ordering Information > Example: 4-ASI1-2-32-T8-ADV-10-MVOLT-CRM-2-ASI1-SP-4-OCGSS



BALLAST CONFIGURATION & CODE - T8/T5				
32W/T8	DESCRIPTION	28W/T5	54W/T5H0	DESCRIPTION
(Blank)	Electronic Instant Start	(Blank)1, 2, 4	(Blank) ³	Electronic Program Start
EPS	Electronic Program Start	-	ADV-71, 2, 4	Advance Mark-75
ADV-7	Advance Mark-75	-	ADV-10 ^{1,2,4}	Advance Mark-10 ⁵
ADV-10 ²	Advance Mark-10 ⁵	ADV-OPT ³	-	Advance Optanium ⁵
ADV-ESS ²	Advance Essential ⁵	-	ADV-ROVR ^{2, 3}	Advance Rover ⁵
ADV-ROVR	Advance Rover ⁵	LUT-EHD ^{1, 2, 4}	LUT-EHD ^{1, 2, 4}	Lutron Ecosystem H-Series ⁵
LUT-EHD ²	Lutron Ecosystem H-Series ⁵	LUT-EC5 ^{1, 2, 4}	-	Lutron Ecosystem ⁵
LUT-2W ²	Lutron Tu-Wire ⁵	LUT-EC3 ^{1, 2, 4}	LUT-EC31, 2, 4	Lutron Eco-10 ⁵
LUT-EC5 ²	Lutron Ecosystem ⁵	LUT-H3D1, 2, 4	LUT-H3D1, 2, 4	Lutron Hi-Lume 3D ⁵
LUT-EC3 ²	Lutron Eco-10 ⁵	-	LUT-ECD1, 2, 4	Lutron Ecosystem (347V Only)5
LUT-TVE ²	Lutron Tve ⁵	1 - Requires 2 Balla 2 - Requires 2 Balla		equires 3 Ballasts for 6-lamps. Oltage must be specified for
LUT-H3D ²	Lutron Hi-Lume 3D ⁵	3 - Requires 2 Balla		mming ballast.

EMERGENCY BATTERY PACK OPTIONS (L. = LUMENS)				
ORDER CODE	DESCRIPTION			
EMG-T5-T5H0-700	Up to 700 L. for T5 or T5H0			
EMG-T5-T5H0-1300	Up to 1300 L. for T5 or T5H0			
EMG-T8-BX-450	Up to 450 L. for T8 or BX			
EMG-T8-BX-600	Up to 600 L. for T8 or BX			
EMG-T8-BX-700	Up to 700 L. for T8 or BX			
EMG-T8-BX-1400	Up to 1400 L. for T8 or BX			
GTD	Generator Transfer Device			

F8/T5 - Linear Fluorescent Direct/Indirect

T8/T5 ARCHITECTURAL SUSPENDED LINEAR FLUORESCENT DIRECT/INDIRECT SYSTEM

ACCESSORIES REQUIRED PER FIXTURE



4-0CGSS (kit for 4' Fixture) Suspension w/ power feed

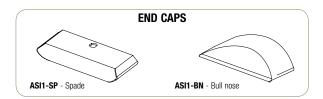
Suspension Air Craft Cable System with Power Feed:

Suspension with 18-gauge white SJT Power Cord For T-Bar and Slot-T applications available with 3, 4, 5 or 6 through wires. Kit includes 5" diameter canopy cover finished in matte white and 1/16" stainless steel aircraft cable which can be adjusted from 12" to 48".

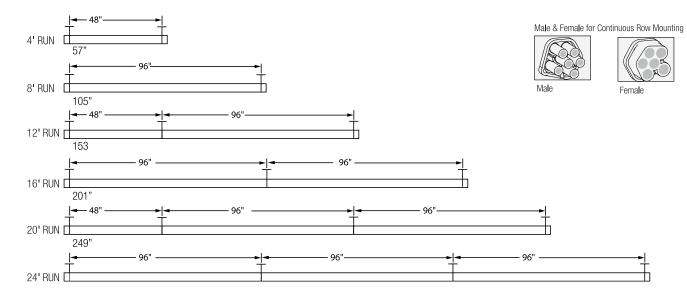
Part # 4-OCGSS - should be ordered with every 4'-SUM fixture or CRMPF fixture



Universal mounting clips is included for 9/16" or 1" T-bar



FIXTURE LENGTHS AND MOUNTING LOCATIONS



T8/T5 **ASI1**